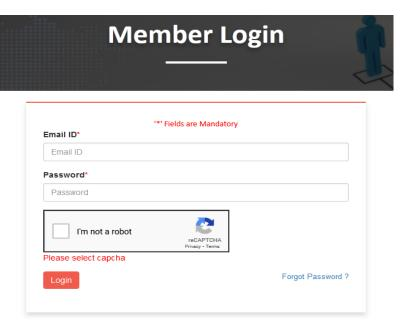
- 1. Visit <u>https://isaweb.in</u>
- 2. Click Vote Now



3. Enter Your Email ID and Password (isaweb.in Login Username & Password)



Note: Do click on I'm not a robot.

If you do not remember your username and password, click on Forgot Password, and then enter your ISA Number and get the login credentials by SMS or Email on your registered mobile number and email, respectively.

4. List of Contestants: Click Next to Proceed.

CANDIDATES

Post: President Elect ISA National







Post: Honorary Secretary & Treasurer ISA National









Candidates B

Click Next to Proceed







Click Next to Proceed

Post: Governing Council Member ISA National









Candidate A

Candidate B

Candidate C

Candidate D









Candidate E

Candidate F

Candidate G

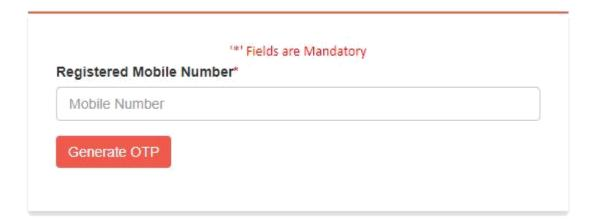
Candidate H



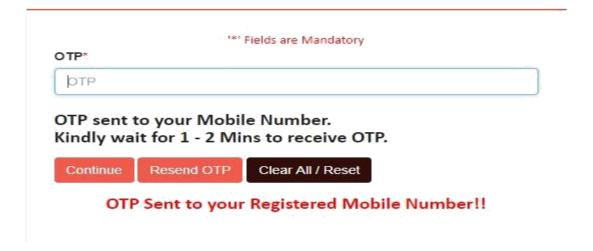
Candidate I



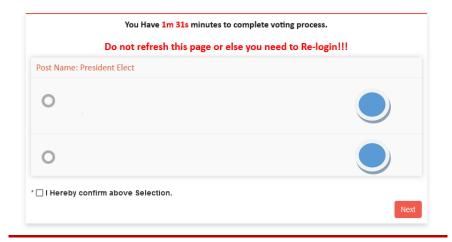
5. Enter your Registered Mobile Number

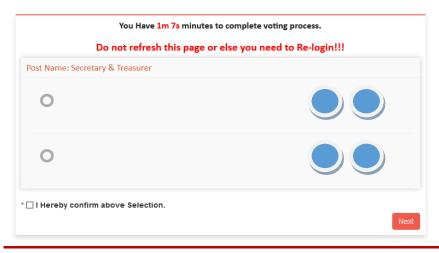


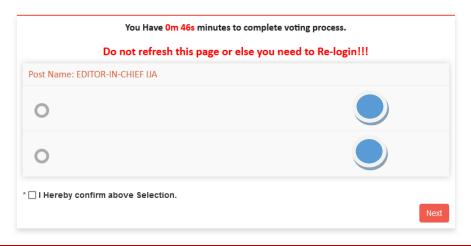
6. Enter OTP sent to your Mobile Number. (Wait for 1-2 min before resending)

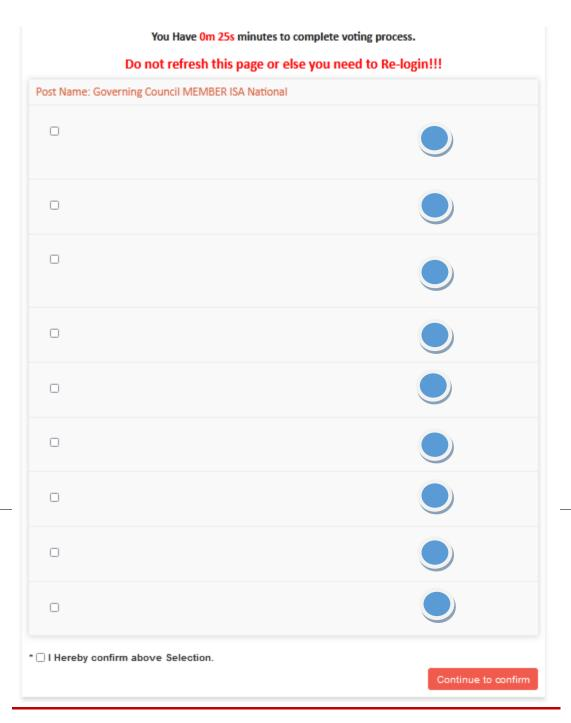


- 7. Click Candidate Name or Photo Select Voting. You have maximum of 3 Minutes to complete voting.
- 8. Confirm Your Selection Before Voting





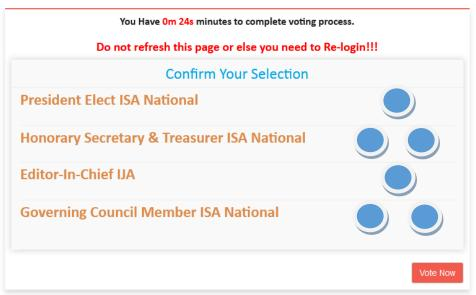




Note: Select any 2 candidates

9. Confirm Your Selection Before Voting





10. Once Voting Process Competes you will receive SMS with Voting Reference Number

